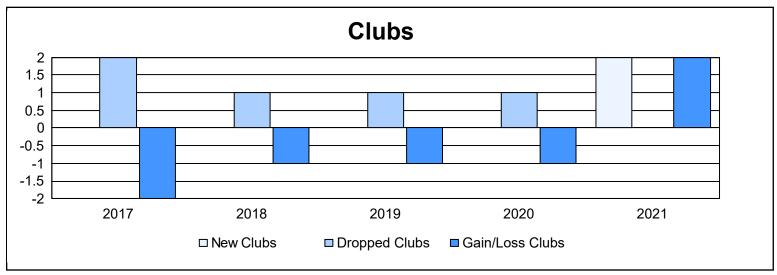
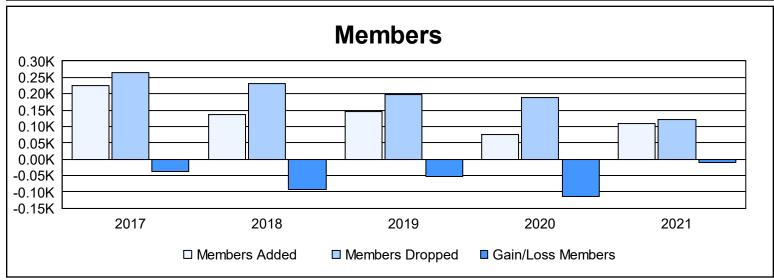
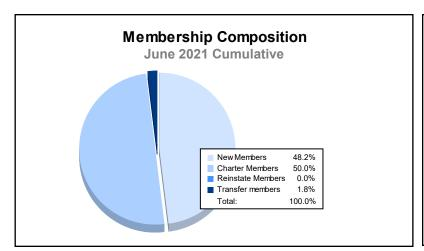
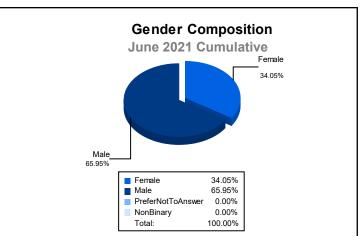
District 333 B As of June 2021 Cumulative

Year	New Clubs	Dropped Clubs	Gain/ Loss Clubs	New Members	Charter Members	Reinstate Members	Transfer Members	Total Member Added	Total Members Dropped	Gain/ Loss Members
2016-2017	0	2	-2	198	0	12	16	226	265	-39
2017-2018	0	1	-1	128	0	8	0	136	230	-94
2018-2019	0	1	-1	140	0	6	1	147	199	-52
2019-2020	0	1	-1	65	0	9	1	75	189	-114
2020-2021	2	0	2	53	55	0	2	110	120	-10
Average	0	1	-1	117	11	7	4	139	201	-62









MBR0065 Page 2 of 2 9/7/2021 2:59:38AM